

City of Bethlehem, Pennsylvania

	APPLICATION FOR CERTIFICATE OF APPROPRIATENESS (COA)				
Building address					
	g Moravian College		Phone		
Owner's email &	SHIPS STORY		ISI/U Maju St. Bel	Mental FA.18018	
	ber Donato	Phone			
Applicant's <u>emai</u>	1 & mailing address	HALLING MENTAL	1200 Main St., B	ethlehem, PA	
8//	Street and Number	City	State	Zip Code	
	APPLICANT MUST AT	OF THIS APPLIC COMPLETE	ATION TO ENSURE	YOUR SUBMISSION IS	
South Bethlehem &	tural Kevlew Board – Applica Inesday of the month in order to the Mount Airy Historic Conse Ibmitted by <u>12:00 noon</u> on the se	be placed on the age rvation Commissio	nda for the next meeting. O n - Application form, pho	essary) must be submitted by <u>12:</u> cotographs, and drawings (if ed on the agenda for the next	
1. PHOTOGRAPI	HS - Photographs of your building	ng and neighboring b	uildings <u>must accomp</u>	any your application.	
2. TYPE OF WOR	RK PROPOSED – Check all tha	at apply. Please brin	g any samples or manufac	tures specifications for	
	l use in this project.		5 ,	Tartes specifications for	
Trim and d	decorative woodwork		Skylights		
Siding and		-	Metal work		
_	utter and downspout	c	Light fixtures		
	doors, and associated hardware	_	Signs		
	dows and storm doors	_	Demolition		
	nd associated hardware	>		nd street benches	
	mit color chips – HARB only)	<u>-</u>	Comer_/willing a	ing affect periones	
3. DRAWINGS OF	PROPOSED WORK – Require	ad drawingst	11		
SPECIFICATIONS	TEN (10) COPIES OF DRA	WINGS, PHOTO	KAPHS, APPLICAL	ION FORM, AND ANY	
	Tomounting protection (1/4 1	/03. 1103. 1. 1			
Alteration, renovation, restoration (1/4 or 1/8"=1'0" scale drawings required IF walls or openings altered.)					
New addition (1/4" or 1/8"=1"0" scale drawings: elevations, floor plans, site plan)					
	New building or structure (1/4" or 1/8"=1'0" scale drawings: elevations, floor plans, site plan)				
Demolition, removal of building features or building (1/4" or 1/8"=1'0" scale drawings: elevation of remaining site and site plan)					
A scale drawing, with an elevation view, is required for all sign submittals					
A scale dia	wing, with an elevation view, is i	required for all sign	submittals		
4. DESCRIBE PRO	OJECT - Describe any work ch	ecked in #2 and #3 a	bove. Attach additional s	heets as needed.	
	fabric to match existing				
painted on fabric	c in white paint. Add one	new bench an	replace existing h	ench to match now	
Bench model is	Victor Stanley C-10 (pho	oto attached).	op.a.oo oxiotiiig D	onon to mater new.	
5. APPLICANT'S S	SIGNATURE W	ato	DATE: ⁷	7/20/18	



← back




Taupe awning fabric proposed. Samples will be brought to meeting, along with paint drawdowns of existing paint colors.

Taupe

4648-0000

2017-2018 Sunbrella Shade Collection





KAPLAN'S ENTERPRISES, INC. 100 NORTHAMPTON ST. • P.O. BOX 150 EASTON, PA 18042 (610) 258-5319 FAX (610) 258-6036 www.kaplanawning.com